Trimble 4000-series Compatible Cable Schematic Diagrams

194 Beth Bartel March 24, 2010 General Resources 941

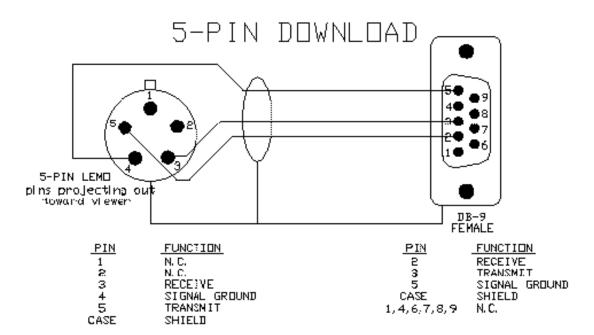
Trimble 4000-series Compatible Cable Schematic Diagrams

The following cable diagrams present electronic schematics for those who are interested in building cables themselves.

Trimble-Compatible Cables

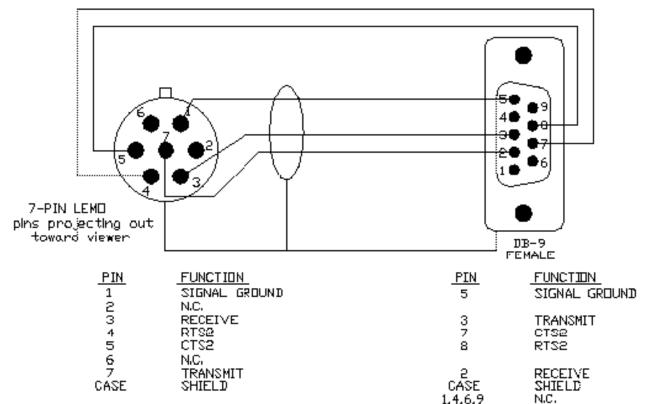
Cables compatible with Trimble 4000 series receivers and equipment:

5-pin download cable: 5-pin lemo to 9-pin db.



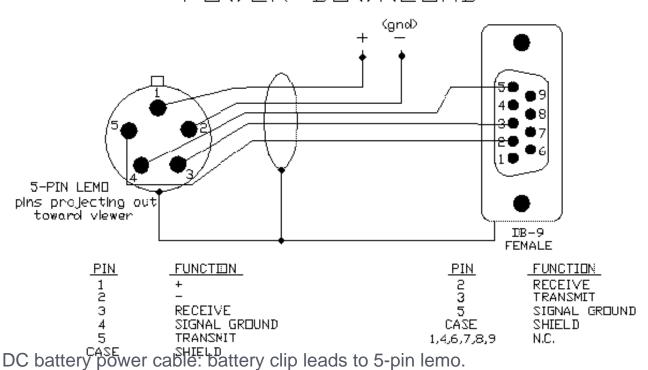
7-pin download cable: 7-pin lemo to 9-pin db.

7-PIN DOWNLOAD



Battery power/download cable: 5-pin lemo to 9-pin db including alligator clip leads for powering a receiver.

POWER DOWNLOAD



BATTERY BAG

